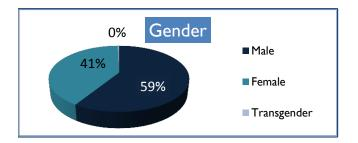

Youth in Transition (YIT) Descriptive Data: Who Are We Serving? - Vermont (4/1/10 - 12/31/11)

Intake sample includes 314 young adults from across Vermont.⁺

| Age | Mean | SD ⁺⁺ | Range |
|-----|------|------------------|------------|
| | 19.1 | 1.4 | 16 to 21.9 |

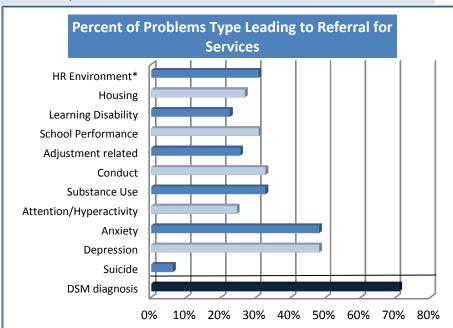


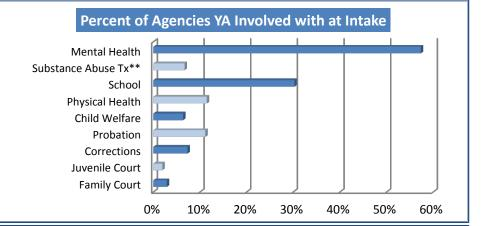


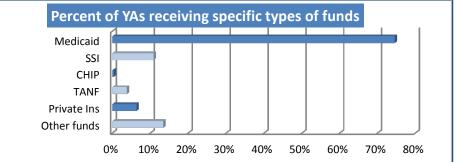
| Race/Ethnicity | n | Intake | | |
|---|-----|--------|--|--|
| White | 267 | 85% | | |
| African American | 13 | 4% | | |
| American Indian/Alaskan Native | 3 | 1% | | |
| Asian | 8 | 3% | | |
| Belonging to more than I race | 20 | 6% | | |
| | | | | |
| Not of Hispanic, Latino, Spanish origin | 266 | 85% | | |
| Hispanic, Latino, or Spanish* | 9 | 3% | | |
| *12% missing data for whether Hispanic, Latino, Spanish | | | | |

Problems Leading to Referral for Services

Mean SD Range
Number of problems 3.4 2.6 0 to 16











^{*}Sample size in any given category may vary due to missing data.

⁺⁺SD = standard deviation

^{*}Note: includes any type of high risk environment

^{**}Note: A number of MH agencies also provide substance abuse treatment

Youth in Transition Grant (YIT) Outcome Indicators - Vermont (4/1/10 to 12/31/11)

These findings come from young adults who completed Common Study interviews when they started to receive YIT services in their communities (YIT Start) AND 6 months later (except for Employment which are from Vermont & National Studies). Sample sizes change because not all questions were answered, and samples <10 not reported for confidentiality.

| Justice & Corrections | Sample size | YIT Start | 6 mos | Progress |
|--|-------------|-----------|-------|----------|
| Arrested in past 30 days | 67 | 1% | 3% | <u> </u> |
| Spent at least one night in correctional facility in past 30 days | 58 | 0% | 2% | |
| | | | | |
| Education | Sample size | YIT Start | 6 mos | Progress |
| In school during the past 30 days | 78 | 50% | 47% | n/a |
| 18 and older who have completed High School or GED | 59 | 56% | 64% | |
| 18 and older who received post-secondary training (e.g., TECH, College) | 59 | 5% | 7% | |
| Employment (from Vermont & National Studies) | Sample size | YIT Start | 6 mos | Progress |
| Report having a job in past 6 months. | 84 | 54% | 54% | |
| Health | Sample size | YIT Start | 6 mos | Progress |
| Report they are currently in excellent or very good health | 66 | 39% | 29% | |
| Housing | Sample size | YIT Start | 6 mos | Progress |
| Primarily living independently in past 30 days | 79 | 11% | 29% | n/a |
| Primarily living with others in community in past 30 days | 79 | 66% | 54% | n/a |
| Primarily living in more restrictive settings in past 30 days | 79 | 4% | 6% | |
| Spent most nights homeless in past 30 days | 79 | 10% | 3% | |
| Spent at least one night homeless in past 30 days | 57 | 21% | 5% | |
| Relationships | Sample size | YIT Start | 6 mos | Progress |
| Report agree or strongly agree know people they can rely on in past 30 days | 83 | 92% | 99% | |
| Strengths | Sample size | YIT Start | 6 mos | Progress |
| Report agree or strongly agree can handle daily life in past 30 days | 83 | 82% | 90% | |
| Mental Health / Substance Use | Sample size | YIT Start | 6 mos | Progress |
| Report anxious or depressed feelings all or most of the time in past 30 days | 64 | 19% | 23% | |
| Report at least weekly tobacco use in past 30 days | 66 | 52% | 45% | |

| Progress Key | | |
|--------------|----------------------|--|
| | at least 5% improved | |
| | No change | |
| | at least 5% worse | |
| n/a | Not applicable | |





Report at least weekly alcohol use in past 30 days



9%

15%

15%

22%

66

67

Youth in Transition Grant (YIT) Justice System Involvement - Vermont (4/1/10 to 12/31/11)

These findings come from young adults who completed *National Study* interviews when they started to receive YIT services in their communities (YIT Start) AND 6 months later. Sample sizes change because not all questions were answered, and samples <10 not reported for confidentiality.

