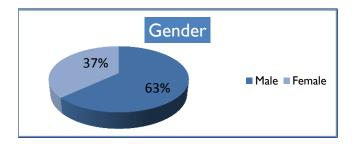

YIT Descriptive Data: Who Are We Serving?

Intake sample includes 57 young adults from Hartford. †

Age	Mean	SD ⁺⁺	Range	
	19.0	1.6	16 to 21.7	





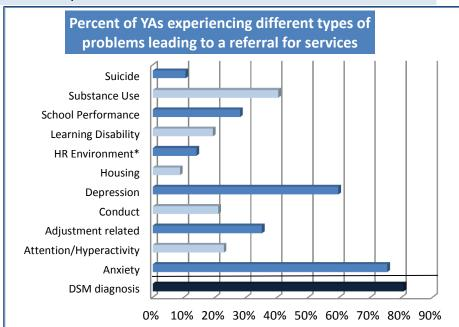
Race/Ethnicity	n	Intake
White	53	93%
African American	0	0%
American Indian/Alaskan Native	I	2%
Asian	0	0%
Belonging to more than I race	3	5%
Not of Hispanic, Latino, Spanish origin	43	75%
Hispanic, Latino, or Spanish*	2	4%
*010/ · · · · · · · · · · · · · · · · · · ·		

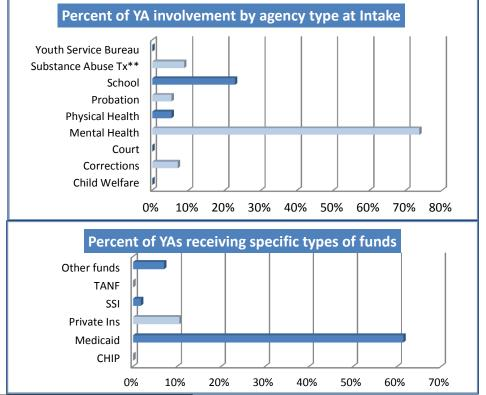
2170 1111331

*21% missing data for Hispanic, Latino, Spanish

Problems Leading to Referral for Services Mean SD F

Mean SD Range
Number of problems 3.3 2.7 0 to 15





*Note: includes any type of high risk environment

^{**}Note: A number of MH agencies also provide substance abuse treatment





[†]Sample size in any given category may vary due to missing data.

^{**}SD = standard deviation

Youth in Transition Grant (YIT) Outcome Indicators (4/1/10 thru 12/31/12)

Hartford

These outcome indicators come from young adults who completed interviews with their primary service provider at the start of YIT services (YIT Start) AND 6 months later (employment data comes from external interviews). Only young adults due for a 6 month follow-up are included. Sample sizes change because not all questions were answered, and samples <10 are not reported to protect confidentiality.

Justice & Corrections	Sample size	YIT Start	6 mos	Progress	Symbol Key
Arrested in past 30 days	3	-	-	-	at least 5%
Spent at least one night in correctional facility in past 30 days	2	-	-	-	improved
					O No change
Education	Sample size	YIT Start	6 mos	Progress	
In school during the past 30 days	19	47%	42%	n/a	at least 5% worse
18 and older who have completed High School or GED	9	-	-	-	
18 and older who received post-secondary training (e.g., TECH, College)	9	-	-	-	n/a Not applicable
Employment (from Vermont & National Studies)	Sample size	YIT Start	6 mos	Progress	- Less than 10
Report having a job in past 6 months.	19	53%	68%		
					Sample at 6 months
Health	Sample size	YIT Start	6 mos	Progress	Due for follow-up 44
Report they are currently in excellent or very good health	15	40%	33%		Due for follow-up 44
					Completed follow up 9
Housing	Sample size	YIT Start	6 mos	Progress	Completed follow up
Primarily living independently in past 30 days	17	6%	12%		
Primarily living with others in community in past 30 days	17	65%	71%	n/a	
Primarily living in more restrictive settings in past 30 days	17	0%	0%		
Spent most nights homeless in past 30 days		6%	12%) WIT
Spent at least one night homeless in past 30 days	5	-	-	-). **
		V/IT C			9
Relationships	Sample size	YIT Start	6 mos	Progress) /
Report agree or strongly agree know people they can rely on in past 30 days	19	84%	100%		
Strengths	Sample size	YIT Start	6 mos	Progress	A Life in the Community for Everyone
Report agree or strongly agree can handle daily life in past 30 days	19	79%	89%		ASAMINSA
Mantal Haalth / Culaton as Has	Camabla si-e	VIT Start	4 maga	Drograss	U.S. Department of Health and Human Services
Mental Health / Substance Use	Sample size	YIT Start 21%	6 mos 21%	Progress	
Report anxious or depressed feelings all or most of the time in past 30 days					
Report at least weekly tobacco use in past 30 days	15	47%	60%		VUII
Report at least weekly alcohol use in past 30 days	15	20%	0%		Vermont Child Health Improvement Program

15

7%

13%

Report at least weekly illicit drug use in past 30 days

UNIVERSITY OF VERMONT COLLEGE OF MEDICINE